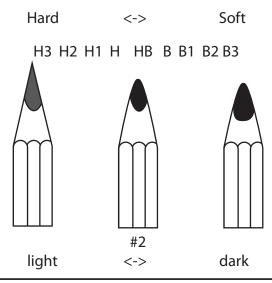
📴 PLUGOarts.com

Print out and draw on this worksheet.

Drawing Lesson: face front.



When it's time for new pencils, you can find inexpensive beginner kits which will have a range of leads. Don't worry it's not actually lead. It's just an old term.

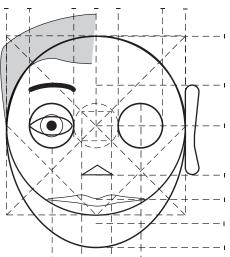
The Standard Pencil or "Artists Leads (Graphite)" Everyone knows the #2 Pencil Art pencils, or leads or graphite can be found as a pencils, or as a lead for a

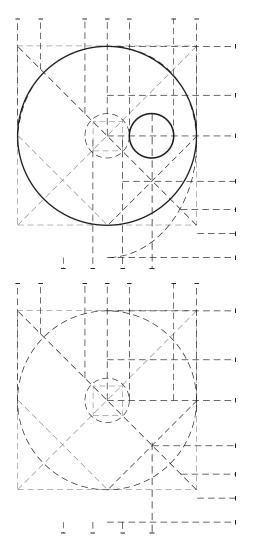
found as a pencils, or as a lead for a mechanical pencil or a graphic stump. The important detail is to know the difference between a dark (soft) or light (hard) lead.

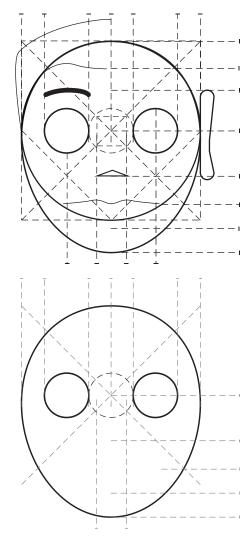
HB is the average lead also known as #2. Leads which draw a lighter line are hard and stay sharper longer. The higher the number the harder the lead from H1 to H3 +.


Softer than HB are the "black" leads starting with B and getting darker, softer and messier as the number increasesDr

Proportions of a Face









On a seperate sheet try this same exercise with different shapes.

PLUGOarts.com

Drawing Lesson: face in profile

Profile of a Face

